Product: PRESIDENTIAL CHAIR

Tulip comfortable and new both characteristically and functionally, is selected as an interesting and up to date solution for waiting areas, conference rooms offering at the same time an elegant alternative to the traditional visitors chair.

Tulip is most suitable for the function that it is called to solve, evaluating the room with a precise and original image.

The canneté Tulip model redefines the concept of swivel chair which features high quality tailoring.

TECHNICAL FEATURES

Shell: all-in-one seat and backrest made of padded and upholstered Polyester foam.

Tulip Version: arms, backrest and seat feature vertical stitching.

Canneté Tulip Version: inner sides of backrest and seat featuring Canneté molding; the edge of the backrest and arms are top stitched.

Base:

Star base: made of polished Aluminium mounted on self-braking, hard or soft rubber, swivel castors. Also available with caps.

MECHANISMS AND ADJUSTEMENTS

Pivoted, tilt adjustment with rocking movement which can be locked in horizontal position.

FINISHES

Upholstery: Smart Office - Fabric cat. B, F, G, L, Leather and Extra Leather. Base: polished Aluminium.

CERTIFICATIONS

The TULIP chair has exceeded the strictest tests and offers full guarantees on the quality of used materials.

height

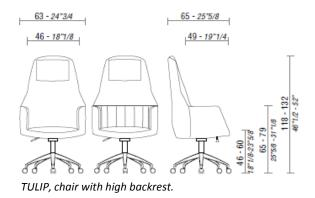
adjustement

Standard

In conformity to:

UNI 9175 Fire resistance – Certification

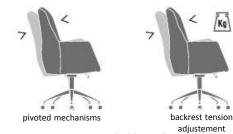






Kg

Mechanisms and adjustations



Standard (JT3-JT6) Optional (JT1-JT2-JT4-JT5)

ESTEL rev. 05_11/2017_ The information shown in this document is based on the latest published price lists. The Company reserves the right to modify the products without prior notice . www.estel.com

Product: EXECUTIVE CHAIR MEDIUM BACKREST

Tulip comfortable and new both characteristically and functionally, is selected as an interesting and up to date solution for waiting areas, conference rooms offering at the same time an elegant alternative to the traditional visitors chair.

Tulip is most suitable for the function that it is called to solve, evaluating the room with a precise and original image.

The canneté Tulip model redefines the concept of swivel chair which features high quality tailoring.

TECHNICAL FEATURES

Shell: all-in-one seat and backrest made of padded and upholstered Polyester foam.

Tulip Version: arms, backrest and seat feature vertical stitching.

Canneté Tulip Version: inner sides of backrest and seat featuring Canneté molding; the edge of the backrest and arms are top stitched.

Base:

Star base: made of polished Aluminium mounted on self-braking, hard or soft rubber, swivel castors. Also available with caps.

Cross-shaped base: chrome-plated Steel, with return device. The crossshaped base version does not have the gas piston for height regulation.

MECHANISMS AND ADJUSTEMENT

Pivoted, tilt adjustment with rocking movement which can be locked in horizontal position.

Fixed plate.

FINISHES

Upholstery: Smart Office - Fabric cat. B, F, G, L, Leather and Extra Leather. Star base: polished Aluminium. Cross-shaped base: chromed Steel.

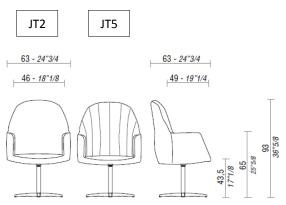
CERTIFICATIONS

The TULIP chair has exceeded the strictest tests and offers full guarantees on the quality of used materials. In conformity to:

UNI 9175 Fire resistance - Certification - Class 1IM

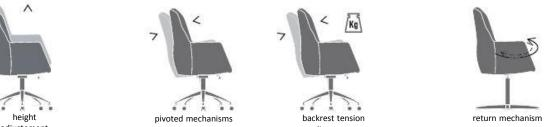
63 - 24"3/4 46 - 18"1/8 65 - 79 8 88

TULIP, chair with medium backrest.



TULIP, chair with cross-shaped base and medium backrest.

Mechanisms and adjustations



Standard





ESTEL rev. 05 11/2017 The information shown in this document is based on the latest published price lists. The Company reserves the right to modify the products without prior notice . www.estel.com

Product: VISITOR CHAIR LOW BACKREST

Tulip comfortable and new both characteristically and functionally, is selected as an interesting and up to date solution for waiting areas, conference rooms offering at the same time an elegant alternative to the traditional visitors chair.

Tulip is most suitable for the function that it is called to solve, evaluating the room with a precise and original image.

The canneté Tulip model redefines the concept of swivel chair which features high quality tailoring.

TECHNICAL FEATURES

Shell: all-in-one seat and backrest made of padded and upholstered Polyester foam.

Tulip Version: arms, backrest and seat feature vertical stitching.

Canneté Tulip Version: inner sides of backrest and seat featuring Canneté molding; the edge of the backrest and arms are top stitched.

Base:

Star base: made of polished Aluminium mounted on self-braking, hard or soft rubber, swivel castors. Also available with caps.

Cross-shaped base: chrome-plated Steel, with return device. The crossshaped base version does not have the gas piston for height regulation.

MECHANISMS AND ADJUSTEMENT

Pivoted, tilt adjustment with rocking movement which can be locked in horizontal position.

Fixed plate.

FINISHES

Upholstery: Smart Office - Fabric cat. B, F, G, L, Leather and Extra Leather. Star base: polished Aluminium. Cross-shaped base: chromed Steel.

CERTIFICATIONS

The TULIP chair has exceeded the strictest tests and offers full guarantees on the quality of used materials. In conformity to:

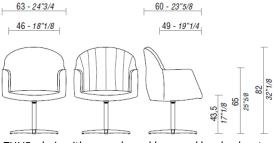
UNI 9175 Fire resistance - Certification - Class 1IM



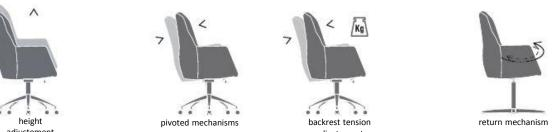


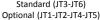
TULIP, cair with low backrest.





TULIP, chair with cross-shaped base and low backrest.





Standard

ESTEL rev. 05 11/2017 The information shown in this document is based on the latest published price lists. The Company reserves the right to modify the products without prior notice . www.estel.com

Mechanisms and adjustations



Standard

Standard (JT3-JT6)





adjustement